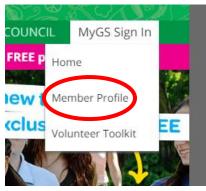
Directions for Renewal: Family Renewal

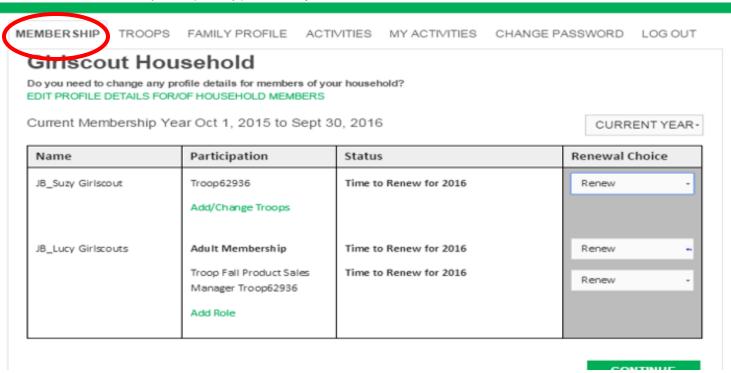
To renew your membership, please log in to MyGS at www.usagso.org. If you have forgotten your username or password, please contact Customer Care at overseascustomercare@girlscouts.org.



Select "Member Profile" to view your family's current memberships and roles.



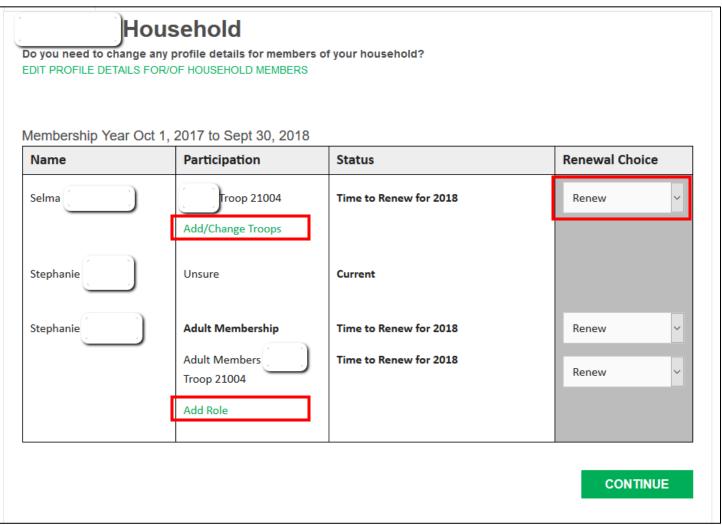
Select the Membership tab (on top) to view your household.



Select the year for which you wish to renew (current year or next year) in the drop-down list at the top right of the Membership tab. You may not see the drop-down list if there is only one membership year currently available for renewal (you won't see the drop-down tab between October 1-April 15).

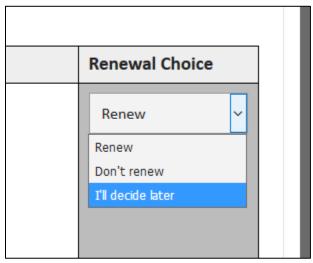


You will have the option to renew your daughter's membership, as well as your membership and current roles, by selecting "Renew" in the drop-down menu next to each name. You can also add/change troops for girls by clicking on "Add/Change Troops" in the Participation column by each girl's name and add volunteer roles for adults by clicking on "Add Role" in the Participation column by each adult's name.




If you have family members who are not returning or unsure at this time, you may select one of the other options in the drop-down menu.

- "I'll decide later" indicates that the member might return, and will allow the member to be renewed into the troop/role at a later date, either by the troop leader or the parent.
- "Don't renew" indicates the member will not be returning to the troop/volunteer role. Selecting this will disable renewal for this member into the troop/role.



Select "Continue" to update/confirm your contact information and complete your payment.



Read and accept the Girl Scout Promise and Law and then click Continue.

Complete payment. Your family members are now registered! You will receive an itemized receipt via email when you have completed the transaction.